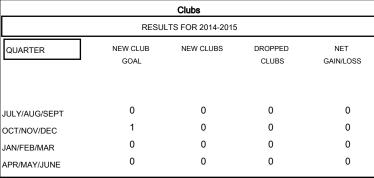


MONTHLY MEMBERSHIP PROGRESS REPORT

District 26 M5

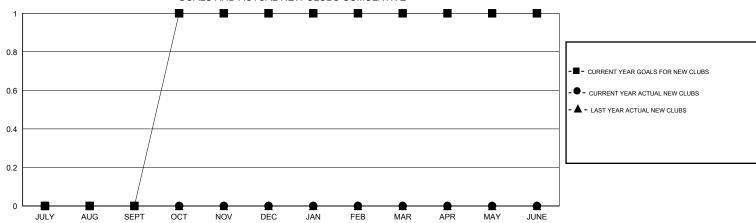
Results as of: 12/31/2014

GMT: HAL GRIFFIN LOCATION MISSOURI GMT CA 1 Clubs Members

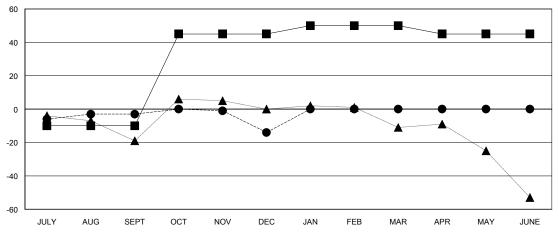


		Members				
RESULTS FOR 2014-2015						
QUARTER	NEW MEMBER GOAL	CHARTER AND NEW MEMBERS ADDED	DROPPED MEMBERS	NET GAIN/LOSS		
JULY/AUG/SEPT	-10	30	33	-3		
OCT/NOV/DEC	55	19	30	-11		
JAN/FEB/MAR	5	0	0	0		
APR/MAY/JUNE	-5	0	0	0		

GOALS AND ACTUAL NEW CLUBS CUMULATIVE



GOALS AND ACTUAL MEMBERS CUMULATIVE



= - c	CURRENT YEAR GOALS FOR NEW
IEMBE	RS

- CURRENT YEAR ACTUAL MEMBERS

- ▲ - LAST YEAR ACTUAL MEMBERS

DROPPED CLUBS: 0	
DROPPED MEMBERS	
DECEASED	10
CLUB CANCELLED	0
OTHER	53
TOTAL	63

20 CLUBS OF 52 ADDED 1 OR MORE NEW MEMBERS	GENDER DIST MALE FEMALE	RIBUTION 885 (70.52%) 370 (29.48%)	
CLICK HERE FOR HEALTH ASSESSMENT DATA	FAMILY UNIT MEMBE	ERS	266

HEAD OF HOUSEHOLD NON-HEAD OF HOUSEHOLD

130

136